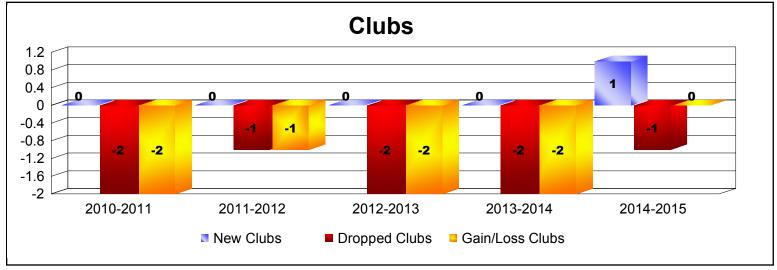
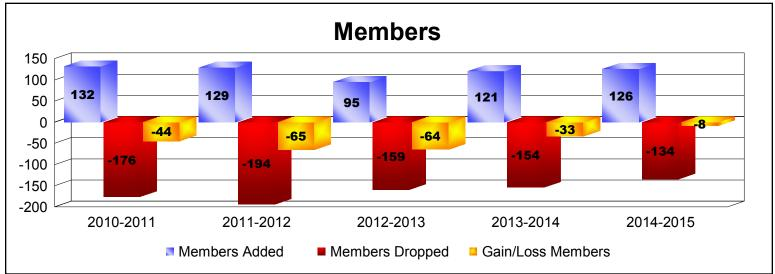
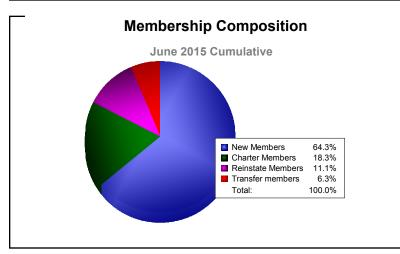
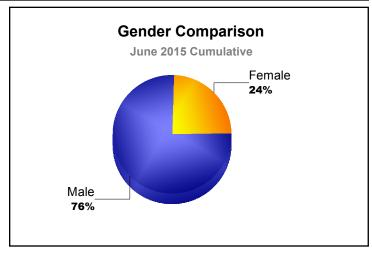
District 20 N As of June 2015 Cumulative

Year	New Clubs	Dropped Clubs	Gain/ Loss Clubs	New Members	Charter Members	Reinstate Members	Transfer Members	Total Member Added	Total Members Dropped	Gain/ Loss Members
2010-2011	0	-2	-2	98	0	19	15	132	-176	-44
2011-2012	0	-1	-1	94	0	26	9	129	-194	-65
2012-2013	0	-2	-2	78	1	10	6	95	-159	-64
2013-2014	0	-2	-2	100	2	13	6	121	-154	-33
2014-2015	1	-1	0	81	23	14	8	126	-134	-8
Average	0	-2	-1	90	5	16	9	121	-163	-43









MBR0065 Page 1 of 1 7/23/2015 9:07:43AM